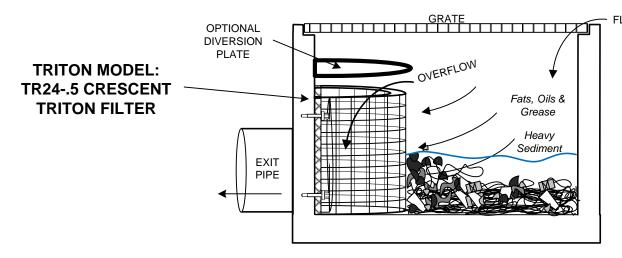
## TRITON TOP HAT and Crescent Filter SERIES

(Catch Basin Design Configurations)

**REM Inc.** 

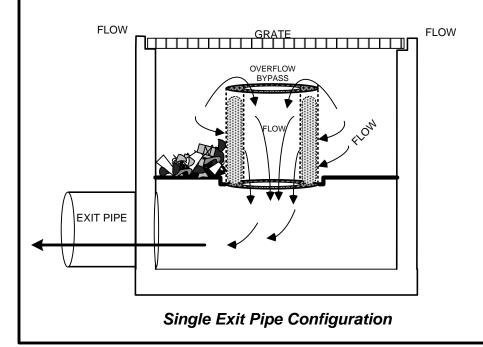
TRITON Crescent Filter Configurations are recommended in catch basins having a single exit pipe.

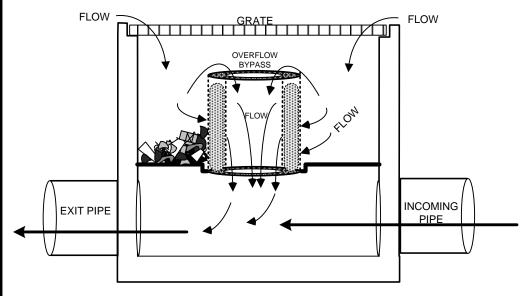


- Crescent Filters maximize capturing area and treatment rates in shallow and small catch basins.
- Crescent Filters provide flexibility for irregular asymmetrical catch basins.
- Crescent Filters are not recommend in catch basins with incoming subterrainean pipes.

Single Exit Pipe Configuration

## TRITON Top Hat Filters used in both end of line single exit pipes and flow through piping below





Incoming Lateral line and Exiting Pipe Configuration